

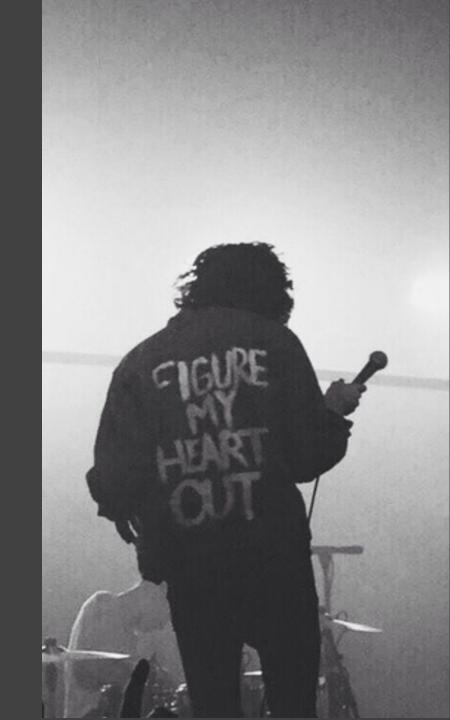
Charlie Kellogg, Freddie Zhang, Terran Hasselbach, Baylee Payne, Teddy Li

Background Information

- Music Management Company
- Books Headliners and Complimentary Services
- Located in Boulder, Colorado

Overview

- Who's Responsible?
- Goal



Artist

- 28 Artist on File
- Booking Price: \$2000 \$8000
- All US Artists



Venue

- 5 Venues to Choose From
- Capacity: 1000 3000
- Assume Every Concert Sells Out



Food Vendor

- One Food Vendor per Concert
- 10 Different Vendors On Contact List
- Booking Price: \$1000 \$2000
- Three Categories of Food:
 - Comfort
 - Asian
 - Italian



Bartender

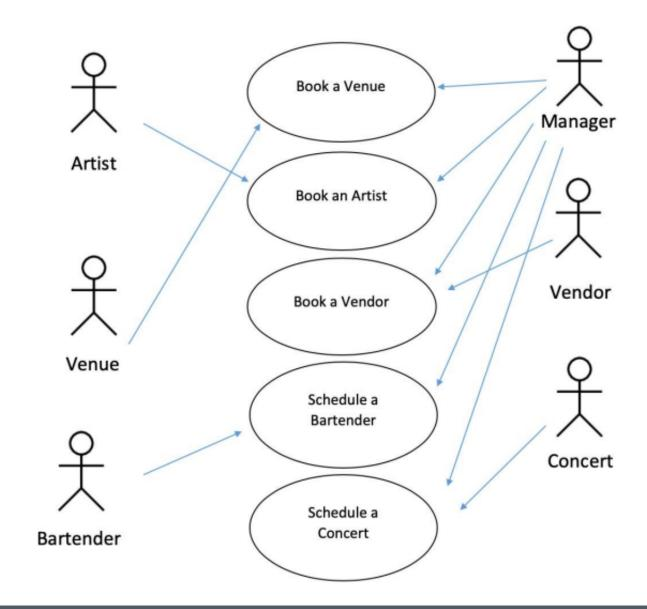
- 12 Options
- Three Categories:
 - Mixologist
 - Performer
 - Model
- Price: \$200 \$500 per Concert

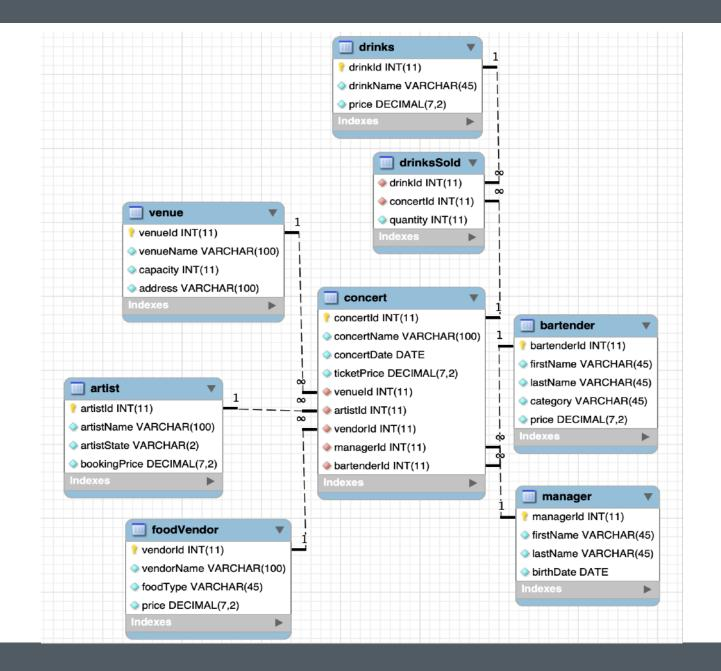


Pay Structure

- Managers:
 - \$2000 Commission for Headliner Booking
- NPR
 - 5% of Overall Ticket Sale Revenue









Which Top 3 Artist Are Producing the Most Revenue for NPR?

Which Artists
 Should 100% Be
 Booked in the
 Future?

	Artist	Artist Name	Revenue
•	1	Corella, long-billed	49661.81
	2	Southern elephant s	45495.39
	27	Coatimundi, white-n	42665.90

Which Months in the Year Are Producing the Most Revenue?

- Peak Seasons for Concerts
- Future Scheduling

	Month	Concert C	Revenue
\triangleright	August	9	156131.54
	June	5	104548.74
	February	5	80957.11
	Decem	5	78689.10
	October	4	78524.30
	March	2	53987.38
	July	3	47385.55
	January	1	37500.78
	April	2	27275.72
	Novem	1	23994.69
	Sente	1	22047 29

Who is the Most Productive Manager?

- Staff Assessment
- Motivate Managers
- Create Incentives

	Id	Manager	Concerts Booked	Earnings (\$)
▶	4	Yulma Latter	12	24000
	5	Sawyere Friese	10	20000
	3	Noelle Acome	8	16000
	2	Eal Strelitzer	6	12000
	1	Nerita Ferrant	4	8000

Which States are Selling the Most Tickets Based on Artist Origin?

- Interesting, but Not Practical Query
- Music is a Victim of Its Environment
- Which States Produce a Sound That Resonates w/ Colorado Listeners?

	State	Tickets Sold
	ОН	6383
	CA	6247
	TX	5686
	GA	5124
	AL	4696
	FL	4539
	IL	4249
	AZ	2562

Which Concerts are Making us Money & Which are Losing?

- Function
- Top Producing Concerts
- Attribute Combination Assessment

	ID	Concert	Revenue	Total C	Profit	Profit Level
▶	11	Thymeleaf Dragonh	31661.48	7171.65	24489.83	Profitable
	17	Mock Bluestem	22405.76	7299.57	15106.19	Profitable
	12	Alberta Beardtongue	32861.49	8536.04	24325.45	Profitable
	33	Butterworth's Buckw	16764.70	7353.97	9410.73	Profitable
	23	Ditrichum Moss	10715.52	4753.55	5961.97	Profitable
	34	Colorado Tansyaster	6393.60	8735.02	-2341.42	We are losing m
	32	Arrowleaf Butterfly Pea	22047.29	9178.45	12868.84	Profitable
	38	Lethariicola Lichen	29651.31	7191.13	22460.18	Profitable
	14	Parks' Beeblossom	27736.87	5430.47	22306.40	Profitable
	1	Dwarf Checkerbloom	13677.24	9262.19	4415.05	Profitable
	26	Australian Sprangleton	49661 81	8344 20	41317 61	Profitable

What are the Numbers Behind Each Concert?

- Stored Procedure
- Easy Way to Find Insights

@pconce	@pconcertN	@pcost	@preve	@ppro
5	Devilwood	4256.22	7287.68	3031.46

Which Venue is Producing the Most Revenue for NPR?

 Where Should We Book Our Top Selling Artists, Vendors, and Bartenders?

ID	Venue	Revenue
▶ 4	DuBuque Group	238722.04

Which Bartender Gets Booked Most Frequently?

 Testament to Overall Satisfaction

ID	Bartender	Bookings
▶ 2	Monique Sheron	6
7	Ulrica Esche	6

Which Food Cusine was Booked Most by NPR?

 Vendor Contact List Adjustments Based on Historical Data

	Food Cate	Bookings
	Comfort	14
	Asian	14

What Drink was Sold Most When an Ohio Artist was Performing?

- Ohio Artists are NPR's Highest Sellers
- What Does the Fan Base Drink?

	ID	Drink	Quantity Sold
▶	5	Tom Collins	253
	4	Planters Punch	240
	14	French 75	232
	13	Teddys Tonic	210
	15	Pan-Galactic Gargle B	200
	6	Jack Rose	195
	8	Sazerac	189
	1	Old Fashioned	186
	_		

How Many Tickets Did Each Venue Sell for the Year?

- NPR Makes 5% of Sale Revenue
- Knowledge is Key For...
 - Booking Process
 - Earnings

	venueld	venueName	Tickets Sold
▶	4	DuBuque Group	28182
	3	Osinski-Carter	19240
	5	Marquardt Gr	17072
	1	Beier and Sons	12908
	2	Pfeffer, Hamill	7680

What was the Top Selling Drink at the Most Productive Venue (Venue 4)?

- Venue 4
 - Largest Flow of Consumers
- What Should We Promote in Other Venues?

	Venue ID	Venue	Drink ID	Drink	Drinks Sold
▶	4	DuBuque Group	15	Pan-Galactic Gargle Blaster	626

What are the Top 3 Drinks According to Dollar Amount Sold?

Annual Cocktail
 Menu Adjustments

	ID	Cocktail	Revenue
▶	15	Pan-Galactic Gargle B	39750.75
	13	Teddys Tonic	37366.16
	10	Cosmopolitan	35059.14

How Many Drinks Were Sold per Concert?

 Key Bartender Evaluation Metrics

	ID	Concert	Drinks Sold
	2	Pretty Draba	842
	3	Rush Pussytoes	827
	18	Buckley's Goldenrod	822
	7	Clubmoss Mountain H	807
	5	Devilwood	785
	26	Australian Sprangletop	783
	21	Sego Lily	774
	16	Sierra Horkelia	763

Which 5 Artist Produced the Most in Ticket Sales?

- Comparison:
 - Ticket Sales vs.
 Revenue
- Difference = Red Flag
- Reason for Analysis

	ID	Artist	Tickets Sold
	19	Komodo dragon	9102
	27	Coatimundi, white-n	6383
	8	American black bear	5819
	12	Flamingo, lesser	5124
	2	Southern elephant s	4965

Lessons Learned

- Terran: I learned how complex many-to-many relationships in SQL can be when using Mockaroo. It helped me gain a deeper appreciation for the subject.
- Teddy: I didn't realize until this project how important understanding a use case diagram was to the end goal of creating meaningful queries.
- Charlie: This project showed me how important structuring data is. Without proper organization, information is easily distorted and can give you false insights.
- Freddie: I learned the significance in creating a clear ER diagram with specified key types. Defining a key wrong can be timely when you must go back and edit a diagram.
- Baylee: I learned how valuable the right data can be for a company and the many ways you can use data to track information to better understand what is happening in your business.

